1



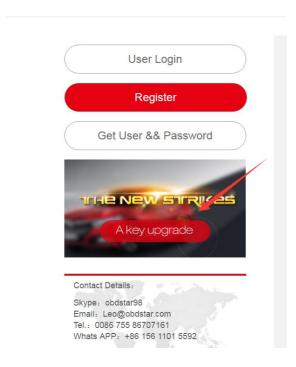
One Key Upgrade

Step 1:

- Remove the TF card from your device.
- Insert your TF card into computer.
- Format your TF card and ensure it is empty.

Step 2:

 $Login\ our\ website: \underline{http://member.obdstar.com/MemberEn/Register.html}\ ;\ and\ click\ "A\ Key\ upgrade"$



Step3:

Download and install the "One Key upgrade". You will see this software.



1



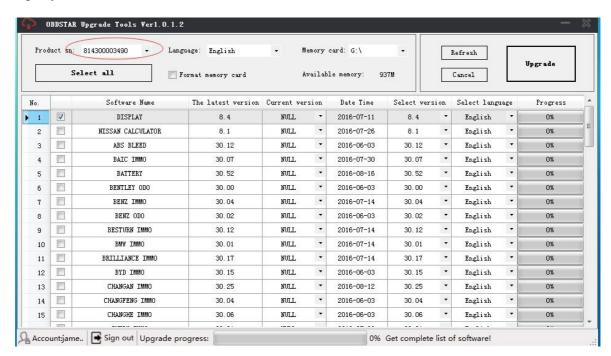
Step4:

Open the "one key upgrade". Input your username and password. Then select "End User" and click "Log in".



Step5:

Input your S/N.



V

V

1

1

V

4 10

V

V

1

V

11

12

13 1

15

BENTLEY ODG

BENZ IMMO

BENZ ODO

BESTURH IMMO

BRILLIANCE IMMO

BYD IMMO

CHANGAN IMMO

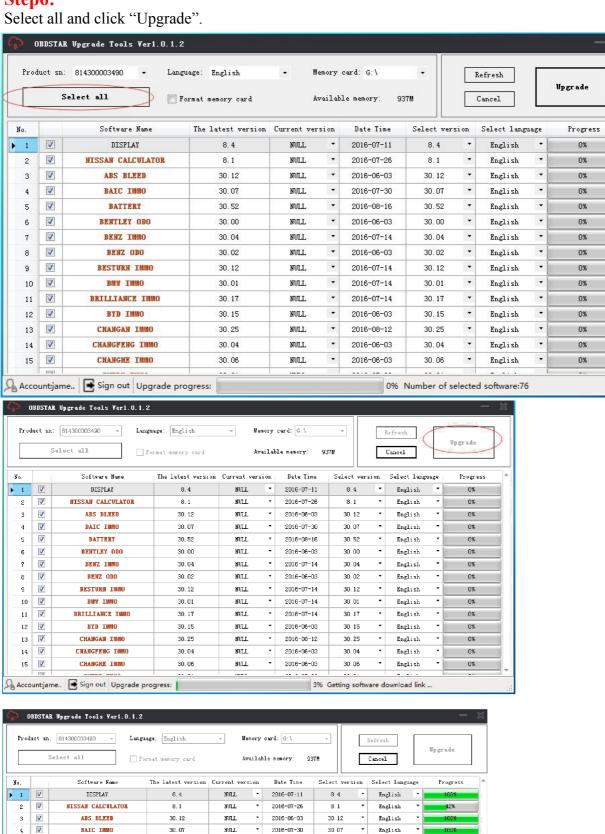
CHANGEENG THEO

CHANGRE IMMO

Account:jame.. Sign out Upgrade progress:



Step6:



NULL

NULL

NULL

ипл

NULL

MULL

NULL

NULL

NULL

mn.r.

NULL

30.00

30.04

30, 02

30.12

30.17

30.15

30, 25

30.04

English

0%

30.00

30.04

30.02

30.12

30.01

30.17

30.15

30.25

30.04

30.06

92% Downloading...

2016-06-03

2016-07-14

2016-06-03

2018-07-14

2016-07-14

2016-06-03

2016-08-12

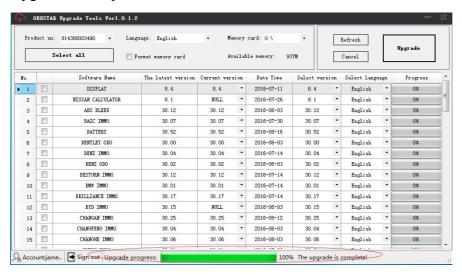
2016-06-03

2016-06-03



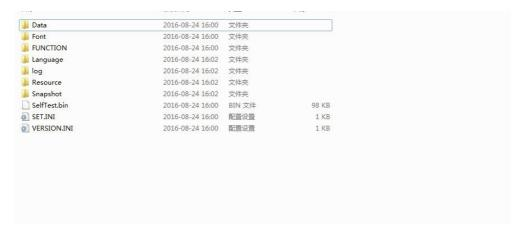
Step7:

Upgrade is completed.



Step8:

Open your TF card. You will see these files.



Step9:

Remove the TF card from the computer. Insert your TF card into the device.

Update succeeds! Thanks!